

PRESENTED BY G GOODMAN INVESTMENT GROUP

CONTENTS

THE PROPERTY

- **01** Investment Summary
- **02** Investment Highlights
- **03** Property Description
- **04** Property Photos
- 07 Parcel Map

PERFORMANCE AND TENANCY

- **08** Rent Roll
- **09** Tenant Information

MARKET OVERVIEW

- 10 Market Aerial
- 12 Regional Map
- 13 Local Map
- 14 Demographics



KYLE HARTUNG DIRECTOR OF INVESTMENT SALES

kyle@goodmanrealestate.com 216.342.9305

CONTACT ME



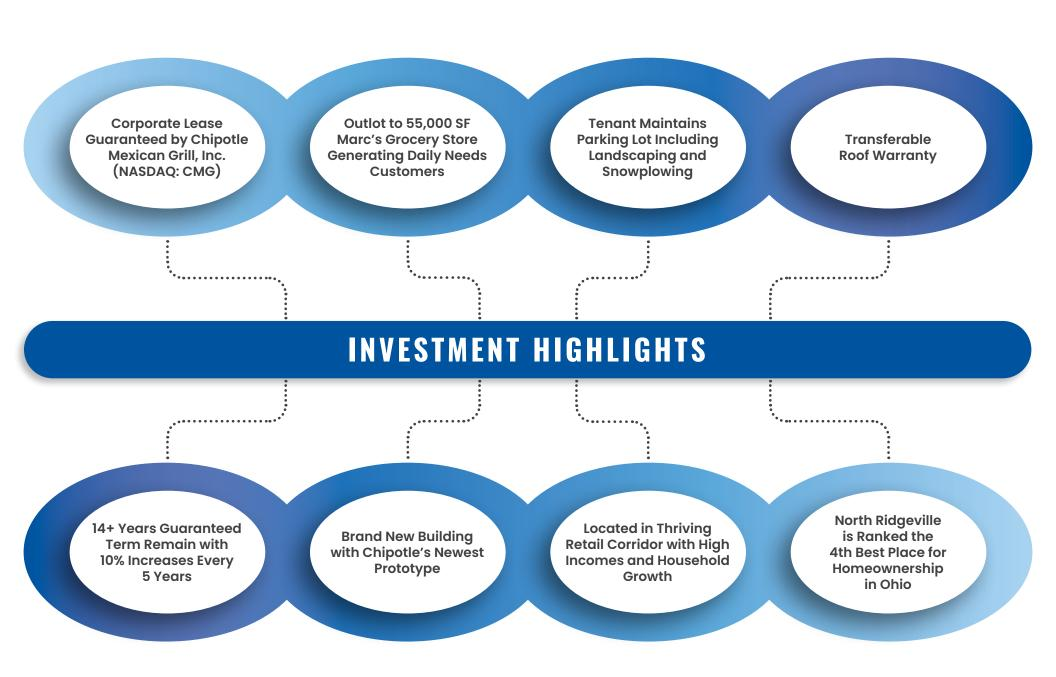
Goodman Real Estate Services Group is the Northern Ohio partner of ChainLinks Retail Advisors, the nation's leading retail-focused real estate services and commercial property brokerage organization.

DISCLAIMER: The information contained herein has been obtained from sources believed to be reliable. Goodman Real Estate Services Group LLC and its agents, associates, and employees make no guarantee, warranty or representation about it. The information may be subject to changes in price, financing, leases, or other errors and omissions without prior notice. Evaluating retail investment opportunities requires careful due diligence and information gathering, which is why we suggest that you and your advisors conduct your own careful investigation of the property.

INVESTMENT SUMMARY



PROPERTY	CHIPOTLE			
LEASE GUARANTOR	Chipotle Mexican Grill, Inc.			
GUARANTOR TICKER	NASDAQ: CMG			
ADDRESS	34712 Center Ridge Road North Ridgeville, Ohio 44039			
LOCATION TYPE	Freestanding			
LEASE TYPE	Corporate NNN Lease			
BASE TERM	15 Years			
ROOF TYPE	Brand New - 20 Year Warranty			
MARKET	North Ridgeville, Ohio (Cleveland MSA)			
POPULATION	2,058,844			
BUILDING SIZE	2,325 Square Feet			
LAND SIZE	0.88 Acres			
RENT COMMENCEMENT	September 19, 2023			
LEASE EXPIRATION	September 30, 2038			
BASE RENT INCREASES	10% Every 5 Years Primary Term and Options			
NOI YEARS 1-5	\$124,387.56			
	Years 1-5: 5.25%			
CAP RATE	Years 6-10: 5.77%			
	Years 11-15: 6.35%			



PROPERTY DESCRIPTION



PROPERTY DESCRIPTION

For sale to qualified investors is the fee simple interest in a corporate lease with Chipotle Mexican Grill, Inc. (Nasdag: CMG), located in North Ridgeville, Ohio. The property is located on Center Ridge Road directly in front of Marc's Grocery, a 55,000 SF regional grocery chain providing a steady flow of daily needs customers to the property. The building was completed in the fall of 2023, and provides over 14 years of corporately guaranteed base term remaining plus options. The rent increases every 5 years at a rate of 10% starting in year 6 of the lease. North Ridgeville has been the fastest growing suburb in the greater Cleveland, Ohio, area during the past 20 years. From 2021 to 2022 alone, the population grew another 1.71% while median incomes grew another 8.57% according to DataUsa.com. According to Nerdwallet.com, North Ridgeville is ranked in the 4th best place for homeownership in Ohio. For these reasons, Chipotle signed their 15 year lease structure for this location. The property is within a few blocks of the North Ridgeville High School, and is nearby the community's other retail and shopping amenities.

growing city in the State of Ohio.

produced. It is also home to a campus of Lorain County Community College and a branch of University Hospitals

Cleveland Medical Center. The Ohio Turnpike opened in

1956, passing through the city which aided greatly in

growing businesses throughout town, and in July of 1960,

150 years after founding, the population grew in excess

of 8,000, which made the town a city. Developers rapidly

started planning housing developments which increased

the population by leaps and bounds as new schools were

built to accommodate children from the new families.

In the last 50 years the population has increased

exponentially and in 2018, when the population reached

about 34,000, North Ridgeville was dubbed the fastest

PROPERTY PHOTOS



PROPERTY PHOTOS



PROPERTY PHOTOS







TENANT NAME



MEXICAN GRILL

Chipotle Mexican Grill, Inc.

LEASE TERM

BEGIN 9-19-2023 **END** 9-30-2038

COMMENTS/OPTIONS

Landlord responsible for roof (new with 20 year warranty) and structure only. Tenant maintains the Premises including parking lot and HVAC.

Options: Four 5-year options to be exercised no less than 180 days prior to expiration of the current term

RENTAL RATES

BEGIN	ANNUALLY
Current	\$124,387.56
10-1-2028	\$136,826.28
10-1-2033	\$150,520.36
Options:	
10-1-2038	\$165,563.28
10-1-2043	\$182,117.28
10-1-2048	\$200,322.00
10-1-2053	\$220,363.56

SQ FEET

2,325

RECOVERY TYPE

NNN

PRO RATA

100%





MEXICAN GRILL



Chipotle Mexican Grill, Inc., known simply as Chipotle, is an American chain of fast casual restaurants with locations in the United States, United Kingdom, Canada, Germany, and France, specializing in bowls, tacos and Mission burritos that are made to order in front of the customer. Its name derives from chipotle, the Nahuatl name for a smoked and dried jalapeño chili pepper. Chipotle is one of the first chains of fast casual dining establishments. Founded by Steve Ells on July 13, 1993, Chipotle had 16 restaurants (all in Colorado) when McDonald's Corporation became a major investor in 1998. By the time McDonald's fully divested itself from Chipotle in 2006, the chain had grown to over 500 locations. With more than 3,000 locations in 49 US states, Chipotle currently employs roughly 45,000 people and is one of the largest fast casual restaurant chains in the United States.



CHIPOTLE THEN AND NOW...

ANGR		
	1993	Steve Ells opens the first Chipotle Mexican Grill in Denver, Colorado.
	1995	The second store opens using the first Chipotle's cash flow, and the third store opens using an SBA loan.
	1997	As six more Chipotle Mexican Grills opened in the Denver area during 1997, bringing the total to 14, Ells and other company leaders began seeking more funding to accelerate the growth rate.
	1998	McDonald's acquires a minority position before taking majority control the following year. The first restaurant outside of Colorado opens in Kansas City.
	2002	As 55 more Chipotles open and another 70 the following year, the total grows to 300.
	2003	As Chipotle celebrates its tenth anniversary, Chipotle ranked as one of the fastest-growing restaurant chains in the country.
	2004	By late 2004, with the store count nearing 400, nothing has slowed Chipotle's remarkable growth.
	2011	Consumer Reports ranked Chipotle as the best Mexican fast-food chain.
	2018	In November 2017, founder and CEO Steve Ells announced he would be stepping down from his position and is later replaced by Taco Bell CEO Brian Niccol.
	2022	The company has grown to over 3,000 stores in 49 US States.

MARKET AERIAL

LOOKING EAST (>) **EMERALD SQUARE OUTLOT TO 55,000 SF** cricket **MARC'S GROCERY STORE** Pizza Hut CHILDTIME **GENERATING DAILY NEEDS** SMOOTHIE **18 MILES AWAY CUSTOMERS** HEALTHEXPRESS DOLLAR SHERWIN WILLIAMS. SCOOTER'S COFFEE Citizens **DOLLAR TREE** AT&T CUTTERS WAY TMobile **TECHNOLOGIES RF/MAX** CONRAD'S **getGo** Wendy's 1.268 STUDENTS

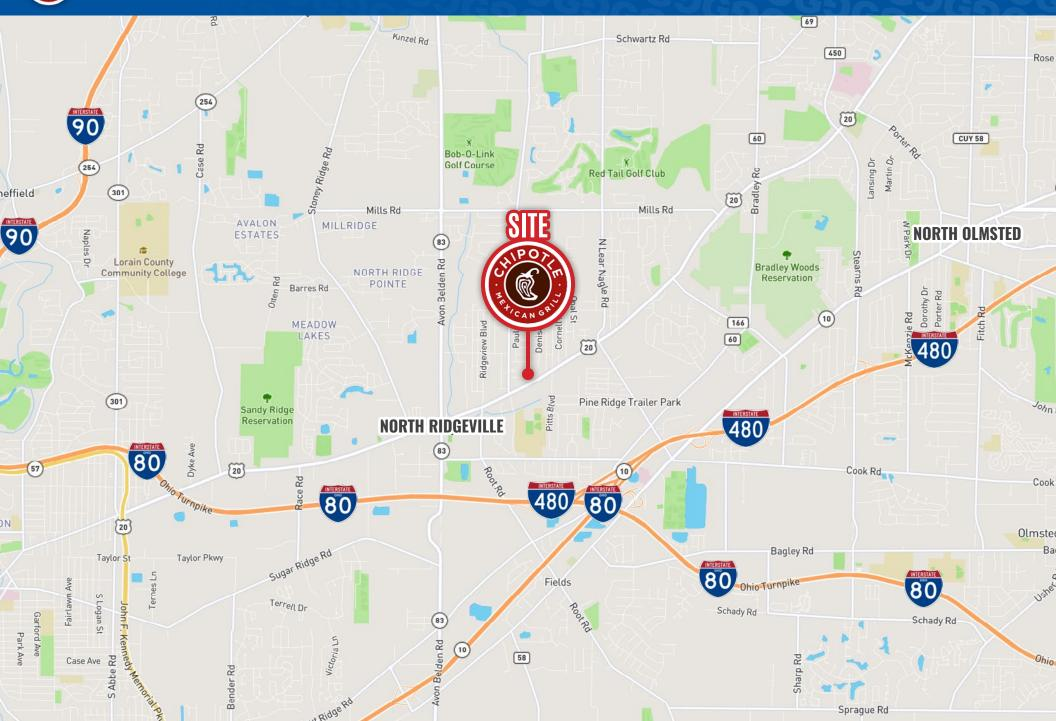


LOOKING WEST (>)

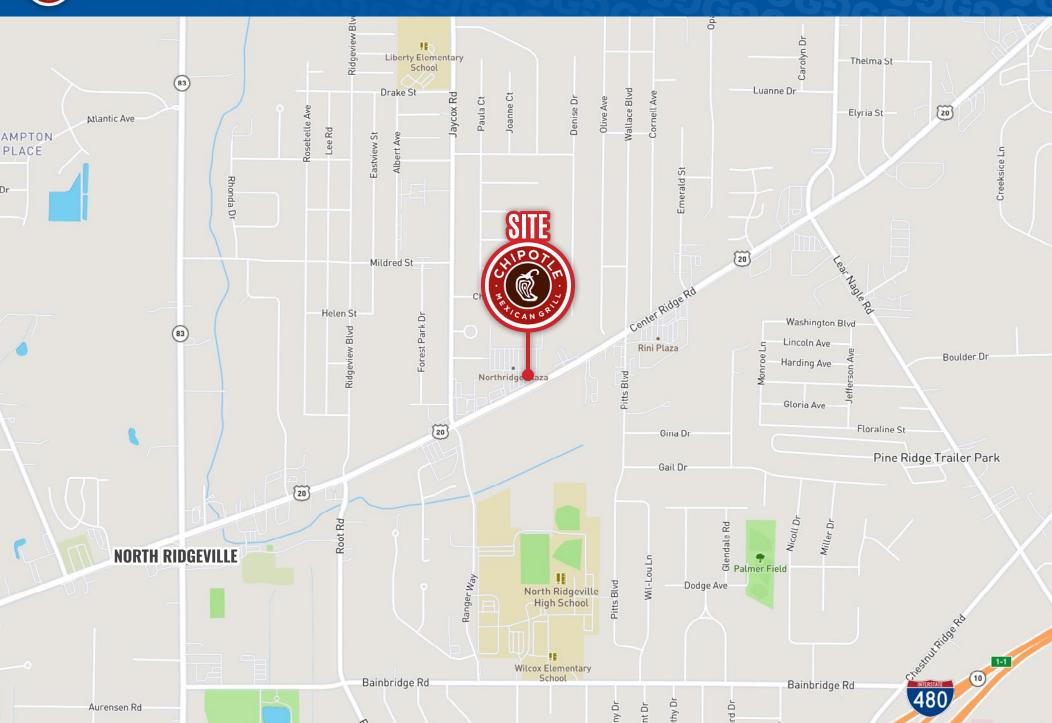
NORTH RIDGEVILLE IS RANKED THE 4TH BEST PLACE FOR HOMEOWNERSHIP IN OHIO



REGIONAL MAP









POPULATION	1 MILE	3 MILE	5 MILE	7 MILE
Current Year Estimated Population	8,289	43,577	122,206	239,335
5 Year Projected Population	8,653	45,766	124,501	241,758
2020 Census Population	8,159	41,798	119,358	233,819

HOUSEHOLDS	1 MILE	3 MILE	5 MILE	7 MILE
Current Year Estimated Households	3,482	17,344	48,769	97,542
5 Year Projected Households	3,630	18,194	49,672	98,474
2020 Census Households	3,411	16,640	47,705	95,239

AGE	1 MILE	3 MILE	5 MILE	7 MILE
Est. Population Under 10 Years	10.4%	10.7%	10.6%	10.9%
Est. Population 10-19	11.4%	12.2%	12.5%	12.3%
Est. Population 20-30	11.9%	9.9%	10.5%	10.9%
Est. Population 30-44	19.5%	17.2%	17.1%	17.4%
Est. Population 45-59	20.1%	20.3%	20.1%	19.4%
Est. Population 60-74	19.3%	20.2%	19.3%	19.4%
Est. Population 75 Years or Over	7.5%	9.5%	9.8%	9.6%

5 MILE RADIUS DEMOGRAPHICS







44 Median Age



2.48 Avg. HH Size

AVERAGE HOUSEHOLD INCOME



1 Mile	\$72,543
3 Mile	\$102,381
5 Mile	\$103,264

INCOME	1 MILE	3 MILE	5 MILE	7 MILE	
Est. HH Inc \$200,000 or more	1.8%	5.1%	6.6%	6.1%	
Est. HH Inc \$150,000 to \$199,999	3.8%	11.6%	11.8%	10.4%	
Est. HH Inc \$100,000 to \$149,999	15.3%	22.2%	19.9%	18.2%	
Est. HH Inc \$75,000 to \$99,999	21.1%	16.2%	14.9%	14.5%	
Est. HH Inc \$50,000 to 74,999	22.5%	19.6%	17.5%	17.0%	
Est. HH Inc \$35,000 to \$49,999	19.7%	10.9%	10.7%	11.2%	
Est. HH Inc \$25,000 to \$34,999	6.1%	6.3%	8.1%	8.1%	
Est. HH Inc \$15,000 to \$24,999	5.9%	4.8%	5.6%	6.8%	
Est. HH Inc Under \$15,000	3.8%	3.3%	4.9%	7.7%	
Est. Average Household Income	\$72,543	\$102,381	\$103,264	\$96,601	
Est. Median Household Income	\$65,610	\$82,272	\$79,876	\$73,644	
Est. Per Capita Income	\$30,472	\$40,749	\$41,210	\$39,370	

